

Routing Basics

ISP/IXP Workshops

Routing Concepts

- IPv4
- Routing
- Forwarding
- Some definitions
- Policy options
- Routing Protocols

IPv4

- Internet uses IPv4
 - addresses are 32 bits long
 - range from 1.0.0.0 to 223.255.255.255
 - 0.0.0.0 to 0.255.255.255 and 224.0.0.0 to 255.255.255.255 have "special" uses
- IPv4 address has a network portion and a host portion

IPv4 address format

Address and subnet mask

written as

12.34.56.78 255.255.255.0 or

12.34.56.78/24

mask represents the number of network bits in the 32 bit address

the remaining bits are the host bits

What does a router do?



A day in a life of a router

find path

forward packet, forward packet, forward packet, forward packet...

find alternate path

forward packet, forward packet, forward packet, forward packet...

repeat until powered off

Routing versus Forwarding

- Routing = building maps and giving directions
- Forwarding = moving packets between interfaces according to the "directions"





IP Routing – finding the path

- Path derived from information received from a routing protocol
- Several alternative paths may exist best next hop stored in forwarding table
- Decisions are updated periodically or as topology changes (event driven)
- Decisions are based on:

topology, policies and metrics (hop count, filtering, delay, bandwidth, etc.)

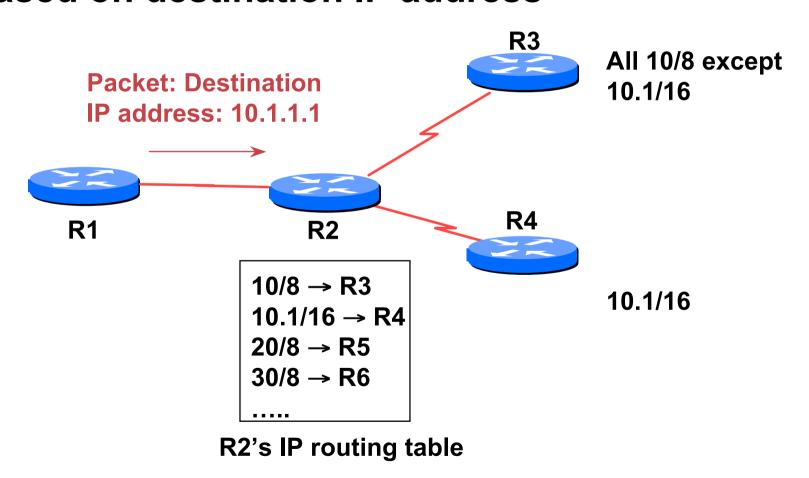
IP route lookup

- Based on destination IP address
- "longest match" routing

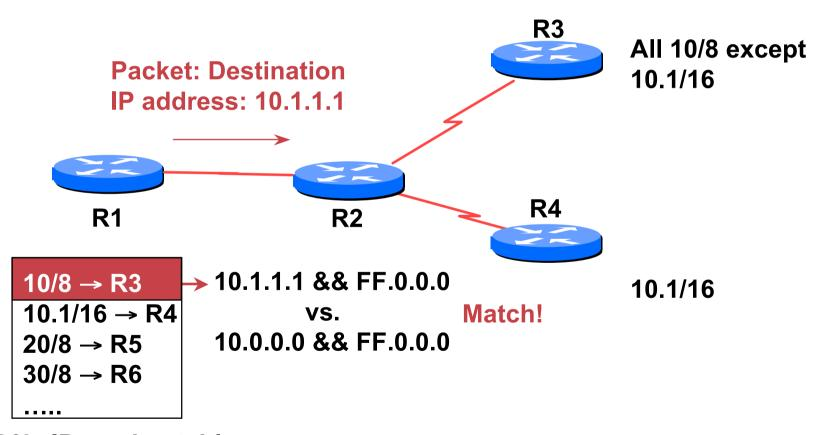
more specific prefix preferred over less specific prefix

example: packet with destination of 10.1.1.1/32 is sent to the router announcing 10.1/16 rather than the router announcing 10/8.

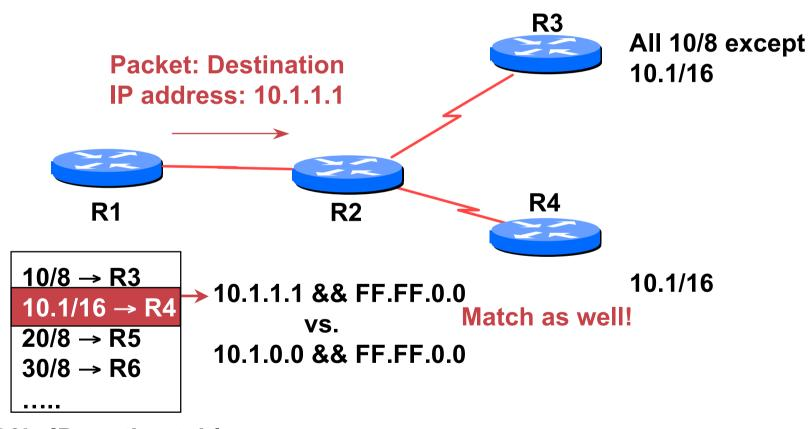
IP route lookup

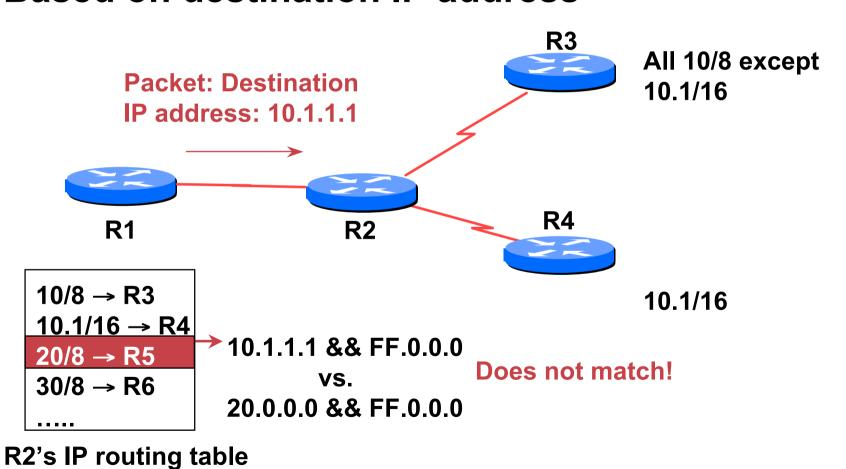


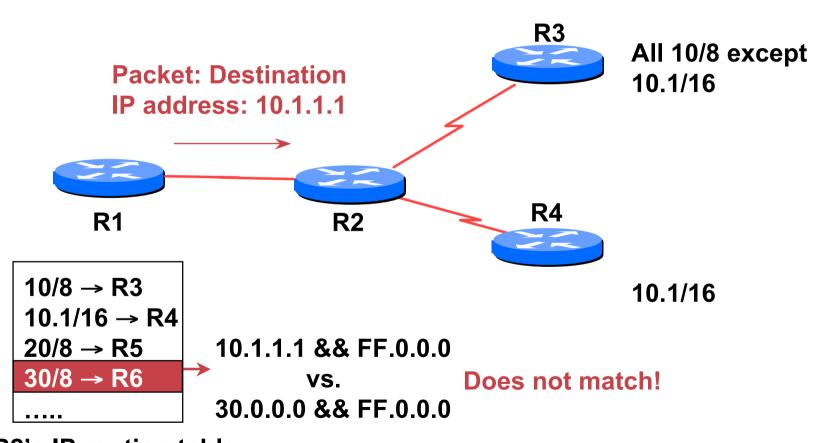
Based on destination IP address

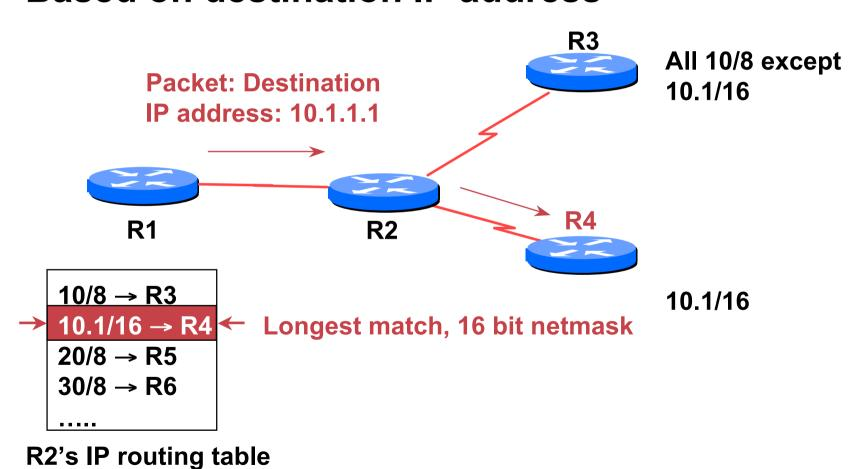


R2's IP routing table





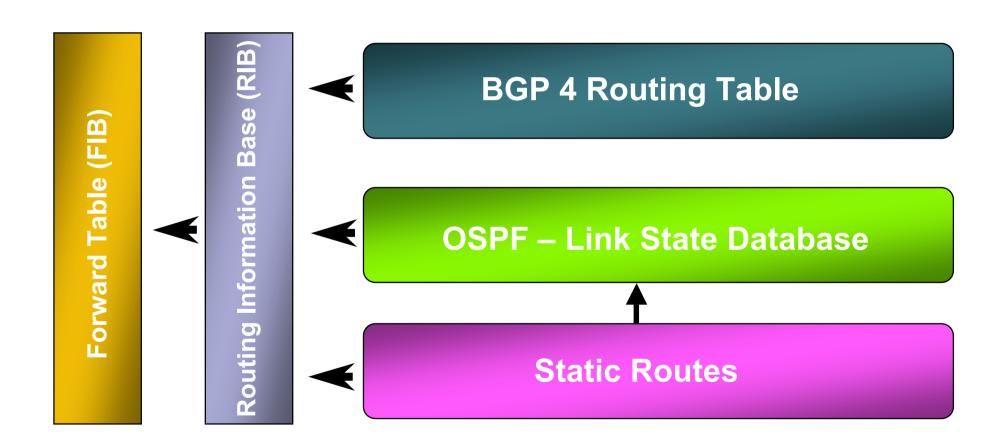




IP Forwarding

- Router makes decision on which interface a packet is sent to
- Forwarding table populated by routing process
- Forwarding decisions:
 - destination address class of service (fair queuing, precedence, others) local requirements (packet filtering)
- Can be aided by special hardware

Routing Tables Feed the Forwarding Table



RIBs and FIBs

FIB is the Forwarding Table

It contains destinations and the interfaces to get to those destinations

Used by the router to figure out where to send the packet Careful! Some people call this a route!

RIB is the Routing Table

It contains a list of all the destinations and the various next hops used to get to those destinations – and lots of other information too!

One destination can have lots of possible next-hops — only the best next-hop goes into the FIB

Explicit versus Default Routing

Default:

```
simple, cheap (cycles, memory, bandwidth)
low granularity (metric games)
```

- Explicit (default free zone) high overhead, complex, high cost, high granularity
- Hybrid

```
minimise overhead
provide useful granularity
requires some filtering knowledge
```

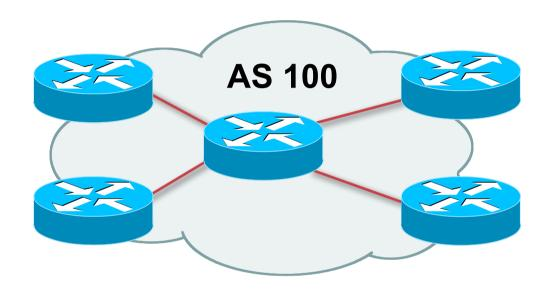
Egress Traffic

- How packets leave your network
- Egress traffic depends on:
 - route availability (what others send you)
 - route acceptance (what you accept from others)
 - policy and tuning (what you do with routes from others)
 - **Peering and transit agreements**

Ingress Traffic

- How packets get to your network and your customers' networks
- Ingress traffic depends on:
 - what information you send and to whom
 - based on your addressing and AS's
 - based on others' policy (what they accept from you and what they do with it)

Autonomous System (AS)



- Collection of networks with same routing policy
- Single routing protocol
- Usually under single ownership, trust and administrative control

Definition of terms

Neighbours

AS's which directly exchange routing information Routers which exchange routing information

Announce

send routing information to a neighbour

Accept

receive and use routing information sent by a neighbour

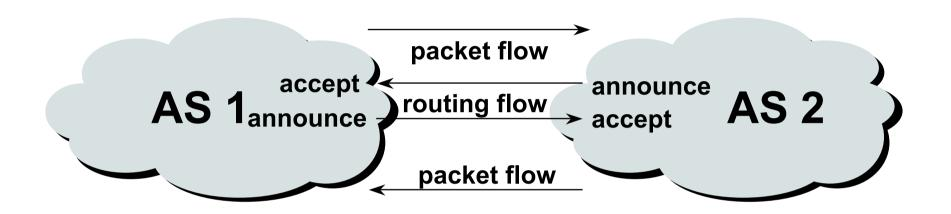
Originate

insert routing information into external announcements (usually as a result of the IGP)

Peers

routers in neighbouring AS's or within one AS which exchange routing and policy information

Routing flow and packet flow



For networks in AS1 and AS2 to communicate:

AS1 must announce to AS2

AS2 must accept from AS1

AS2 must announce to AS1

AS1 must accept from AS2

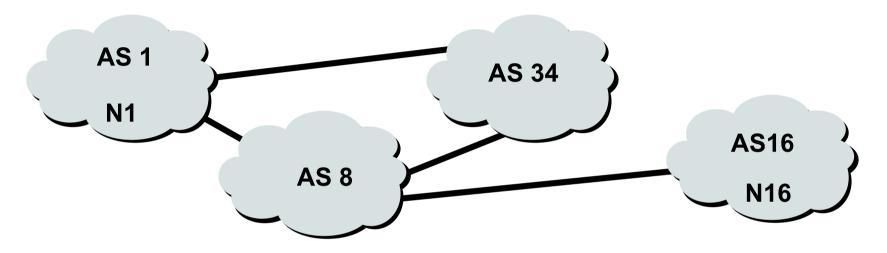
Routing flow and Traffic flow

 Traffic flow is always in the opposite direction of the flow of Routing information

Filtering outgoing routing information inhibits traffic flow inbound

Filtering inbound routing information inhibits traffic flow outbound

Routing Flow/Packet Flow: With multiple ASes

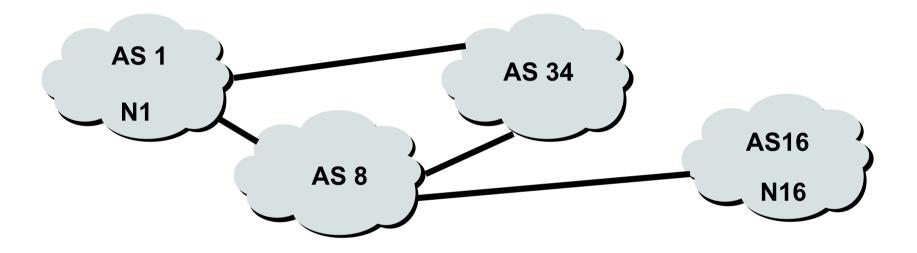


For net N1 in AS1 to send traffic to net N16 in AS16:

- AS16 must originate and announce N16 to AS8.
- AS8 must accept N16 from AS16.
- AS8 must announce N16 to AS1 or AS34.
- AS1 must accept N16 from AS8 or AS34.

For two-way packet flow, similar policies must exist for N1.

Routing Flow/Packet Flow: With multiple ASes



As multiple paths between sites are implemented it is easy to see how policies can become quite complex.

Routing Policy

- Used to control traffic flow in and out of an ISP network
- ISP makes decisions on what routing information to accept and discard from its neighbours

Individual routes

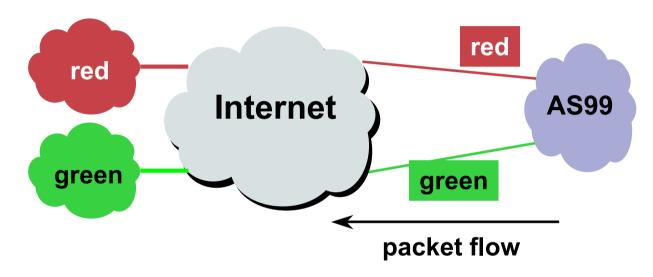
Routes originated by specific ASes

Routes traversing specific ASes

Routes belonging to other groupings

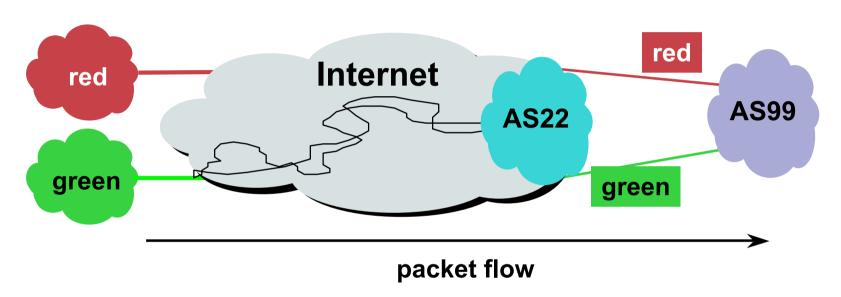
Groupings which you define as you see fit

Routing Policy Limitations



- AS99 uses red link for traffic to the red AS and the green link for remaining traffic
- To implement this policy, AS99 has to: Accept routes originating from the red AS on the red link Accept all other routes on the green link

Routing Policy Limitations



- AS99 would like packets coming from the green AS to use the green link.
- But unless AS22 cooperates in pushing traffic from the green AS down the green link, there is very little that AS99 can do to achieve this aim

Routing Policy Issues

- 191000 prefixes (not realistic to set policy on all of them individually)
- 22500 origin AS's (too many)
- routes tied to a specific AS or path may be unstable regardless of connectivity
- groups of AS's are a natural abstraction for filtering purposes



Routing Protocols

We now know what routing means...

...but what do the routers get up to?

And why are we doing this anyway?

- Internet is made up of the ISPs who connect to each other's networks
- How does an ISP in Kenya tell an ISP in Japan what customers they have?
- And how does that ISP send data packets to the customers of the ISP in Japan, and get responses back

After all, as on a local ethernet, two way packet flow is needed for communication between two devices

 ISP in Kenya could buy a direct connection to the ISP in Japan

But this doesn't scale – thousands of ISPs, would need thousands of connections, and cost would be astronomical

 Instead, ISP in Kenya tells his neighbouring ISPs what customers he has

And the neighbouring ISPs pass this information on to their neighbours, and so on

This process repeats until the information reaches the ISP in Japan

- This process is called "Routing"
- The mechanisms used are called "Routing Protocols"
- Routing and Routing Protocols ensures that the Internet can scale, that thousands of ISPs can provide connectivity to each other, giving us the Internet we see today

 ISP in Kenya doesn't actually tell his neighbouring ISPs the names of the customers

(network equipment does not understand names)

 Instead, he has received an IP address block as a member of the Regional Internet Registry serving Kenya

His customers have received address space from this address block as part of their "Internet service"

And he announces this address block to his neighbouring ISPs – this is called announcing a "route"

Routing Protocols

 Routers use "routing protocols" to exchange routing information with each other

IGP is used to refer to the process running on routers inside an ISP's network

EGP is used to refer to the process running between routers bordering directly connected ISP networks

What Is an IGP?

- Interior Gateway Protocol
- Within an Autonomous System
- Carries information about internal infrastructure prefixes
- Examples OSPF, ISIS, EIGRP

Why Do We Need an IGP?

ISP backbone scaling

Hierarchy

Limiting scope of failure

Only used for ISP's infrastructure addresses, not customers or anything else

Design goal is to minimise number of prefixes in IGP to aid scalability and rapid convergence

What Is an EGP?

- Exterior Gateway Protocol
- Used to convey routing information between Autonomous Systems
- De-coupled from the IGP
- Current EGP is BGP

Why Do We Need an EGP?

Scaling to large network

Hierarchy

Limit scope of failure

- Define Administrative Boundary
- Policy

Control reachability of prefixes

Merge separate organizations

Connect multiple IGPs

Interior versus Exterior Routing Protocols

Interior

automatic neighbour discovery

generally trust your IGP routers

prefixes go to all IGP routers

binds routers in one AS together

Exterior

specifically configured peers

connecting with outside networks

set administrative boundaries

binds AS's together

Interior versus Exterior **Routing Protocols**

Interior

Carries ISP infrastructure addresses only

ISPs aim to keep the IGP small for efficiency and scalability

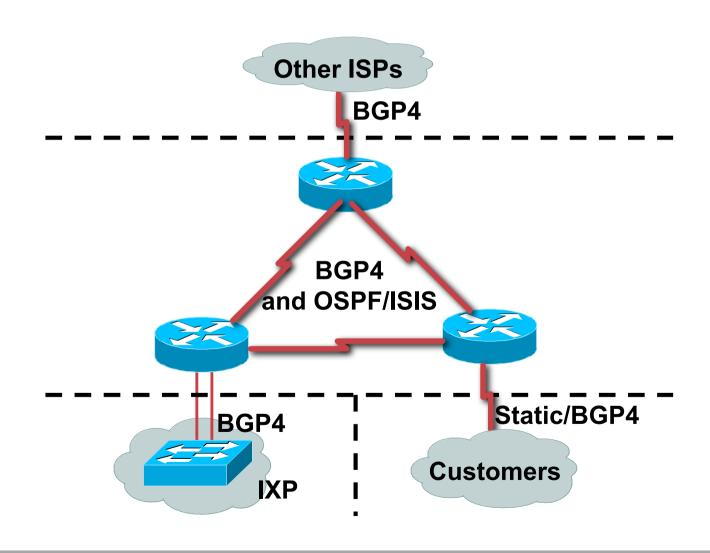
Exterior

Carries customer prefixes

Carries Internet prefixes

EGPs are independent of ISP network topology

Hierarchy of Routing Protocols



FYI: IOS Default Administrative Distances

Route Source Default Distance	
Connected Interface	0
Static Route	1
Enhanced IGRP Summary R	oute 5
External BGP	20
Internal Enhanced IGRP	90
IGRP	100
OSPF	110
IS-IS	115
RIP	120
EGP	140
External Enhanced IGRP	170
Internal BGP	200
Unknown	255



Routing Basics

ISP/IXP Workshops